CONSIDERATIONS FOR DEMONSTRATING THE INTER-LABORATORY RELIABILITY OF CHORIOALLANTOIC MEMBRANE VASCULAR ASSAY (CAMVA) AND THE BOVINE CORNEAL OPACITY AND PERMEABILITY ASSAY (BCOP)

Mun, G¹, Wilt, N¹, Donahue, DA², Avalos, J², Norman, K¹, Hilberer, A¹, Simion, FA², and Raabe, H¹ ¹Institute for In Vitro Sciences, Inc., Gaithersburg, MD, ²Kao Brands Company, Cincinnati, OH

Abstract

In vitro assays evaluating ocular irritation potential are routinely used by personal care companies. Two of these in vitro assays include the Chorioallantoic Membrane Vascular Assay (CAMVA) and the Bovine Corneal Opacity and Permeability Assay (BCOP). These assays do not require the use of live animals, provide reliable predictive data and are rapid to conduct. The BCOP uses excised bovine corneas to predict ocular irritation. The CAMVA uses the vascular network of fertilized chicken eggs as a conjunctival model to predict eye irritation. Both BCOP and CAMVA have been used for over fifteen years for product development, worker safety, and safety claims substantiation.

This poster describes procedures and considerations for demonstrating the inter-laboratory reliability of the BCOP and CAMVA. It is important to have a valid assay that can be implemented consistently at several different laboratories. For Kao Brands Company, a large BCOP and CAMVA database exists that covers multiple consumer product categories such as hair shampoos, skin cleansers, and hair styling sprays (containing ethanol). Therefore, a proper review of candidate laboratories is important for seamlessly generating consistent results that can be used for assessing potential ocular irritation of new products. First, a candidate laboratory should be audited for proper facility operation and personnel training. Second, the laboratory's use of Good Laboratory Practices (GLPs) should be reviewed. Third, reference materials with known BCOP and CAMVA data (one irritant and two non-irritants for initial assessment) should be tested at each new laboratory for verification of proper assay performance.

Introduction

Prior to using IIVS as a contract testing facility for in vitro assays such as BCOP and CAMVA, Kao Brands Company had visited the facility to conduct an audit. The audit included visual verification of proper assay performance and GLP compliance of the facility and the assays. Items such as technician training records, reagent batch records, and study workbooks were examined for technical qualifications and proper documentation. The use of appropriate assay controls was also examined. IIVS incorporates ethanol and 20% imidazole as the positive controls for the BCOP and 0.01M SLS as the positive control for CAMVA. Negative controls and solvent controls are also tested concurrently. For an assay to be considered valid, the results of the positive control must fall within two standard deviations of the historical mean for the BCOP assay, or exhibit an acceptable positive response in the CAM of the tested eggs for the CAMVA. The use of controls ensures that the test systems and conduct of these assays are consistent.

Next, reference materials with known BCOP and CAMVA responses (with the overall conclusion being: one irritant and two non-irritants) were blind coded and tested at IIVS. After the results of reference materials were assessed and determined to be acceptable, IIVS was confirmed as a qualified contract laboratory for testing Kao Brands Company's materials.

Materials and Methods

BCOP

The assay should be conducted under GLPs and the most current Organization for Economic Cooperation and Development (OECD) guideline. The critical steps of this assay include cutting and mounting corneas, dosing and rinsing of the test articles, use of the opacitometer, fluorescein preparation and treatment, and use of the plate reader (see Figure 1).

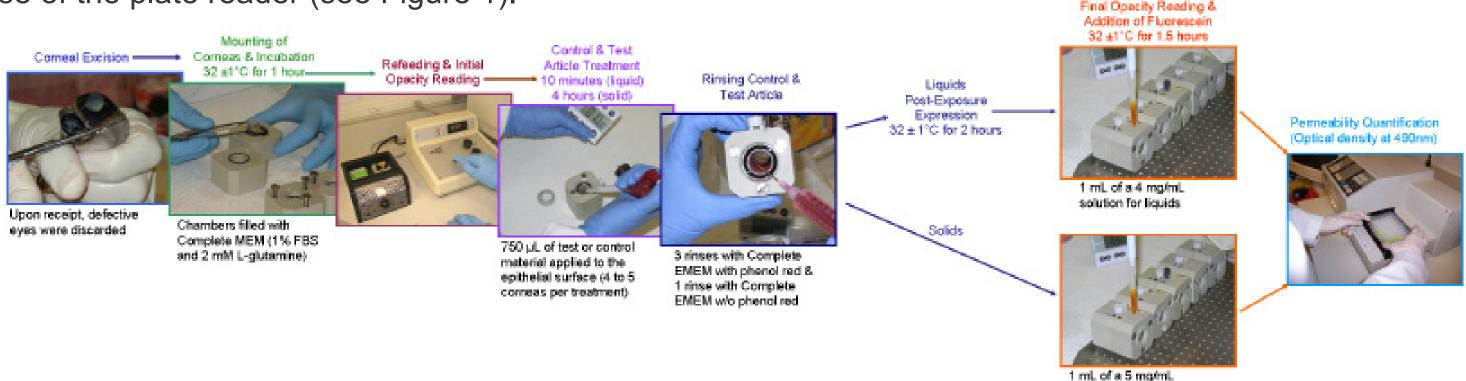


Figure 1 Critical Steps for the BCOP assay

CAMVA

The assay should be conducted under GLPs. The critical steps for this assay include receipt and incubation of the eggs, cutting of the eggs, determining daily survival, placement of O-rings onto the vascular membrane, treatment and scoring of the eggs, and calculation of the results (see Figure 2).

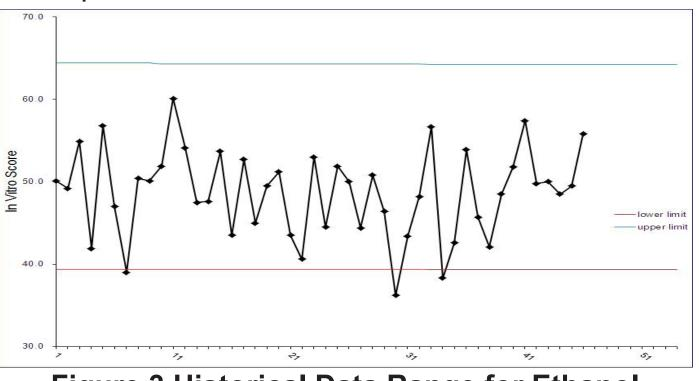


Figure 2 Critical Steps for the CAMVA assay

Assay Controls

BCOP

IIVS uses ethanol as the positive control for liquid test materials and 20% solution of Imidazole for solid test materials in the BCOP assay. The negative control for the assay is sterile, deionized water or other solvents such as saline. The positive control results are collected and historical ranges are updated every three months to provide acceptance criteria for a valid assay (see Figures 3 and 4) and monitor assay performance. Those assays with positive control results that fall outside the acceptance range are considered invalid and are repeated.



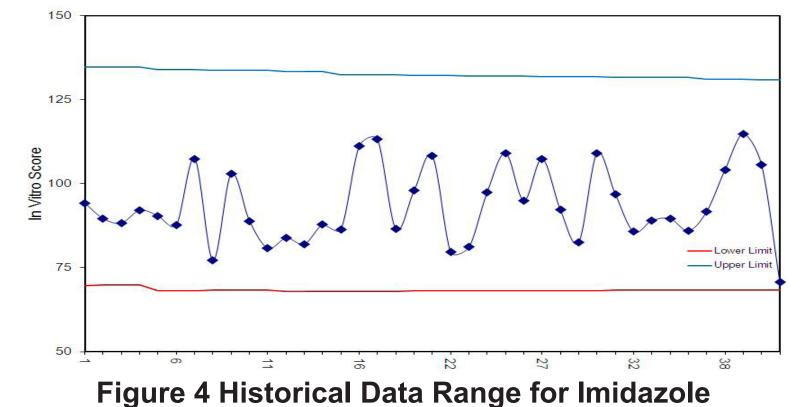


Figure 3 Historical Data Range for Ethanol

CAMVA The positive control for the assay is 0.01M SLS. In order for an assay to be considered valid, the positive control must exhibit a positive response in the CAM of all tested eggs. A negative control (sterile deionized water) and any applicable solvent controls are tested in the assay, and must exhibit no responses in the CAM of all tested eggs.

Results

Initial testing – Reference Materials

Kao Brands Company initially tested 3 materials with known ocular irritation for evaluation in the CAMVA and BCOP. These materials were blind-coded and represented typical formulations being evaluated in these assays. The assay results were within the expected historical ranges (see tables 1 and 2), and IIVS was validated as an acceptable contract lab for conducting the BCOP and CAMVA for Kao Brands Company.

Table 1 IIVS – Comparison of CAMVA Data

Reference Material	Category	IIVS CAMVA RC ₅₀ (%)	KAO Branc Irritant* (Y/N)	Mean	rical Data Historical Confidence Interval	RC cau * -
Α	Shampoo	0.24	Yes	0.86	0.0021-16	
В	Conditioner	2.36	Indeterminate	62.0	1.6-111	
С	Skin Lotion	> 50	No	86.1	16-110	-

C₅₀ – Concentration of test material that auses positive responses in 50% of CAM.

- Determined by criteria in Table 5 and the ow chart in Figure 5.

Table 2 IIVS – Comparison of BCOP Data

For materials containing known irritants or untested			IIVS	KAO Bra	ands His	storical Data
ingredients, Kao Brands Company performs the BCOP and CAMVA to make their potential ocular	Reference	Category		Irritant*		Historical
irritancy determinations as shown in Table 5.	Material	Jacago: y	IVS	(Y/N)	IVS	Confidence
Kao Brands has maintained historical ranges for			2 1		— 00	Interval
<u> </u>	A	Shampoo	-0.4	No	7.63	-0.4 – 48.31
different product categories using data from 15		Conditioner	-1.2	No	3.53	-1.49 – 43.96
years of testing. Kao Brands Company developed	С	Skin Lotion	-1.5	No	1.30	-0.62 – 3.96
a flow chart for determining irritancy based upon	IVS _ In Vit	ro Scoro				

IVS – In Vitro Score

their chemical composition (as shown in Figure 5) * - Determined by criteria in Table 5 and the flow chart in and past performance of similar materials in the Figure 5.

Testing Update

BCOP and CAMVA.

Table 3 and 4 lists additional test materials tested at IIVS in the BCOP and CAMVA since initial qualification. The same flow chart and irritancy classification criteria were utilized.

Table 3 IIVS – Comparison of CAMVA Data

				KAO	Brands Historical D	Data
	Test Article	Category	IIVS CAMVA RC ₅₀ (%)	Irritant* (Y/N)	Mean RC ₅₀ (%)	Historical Confidence Interval
	10-034-IVS	Deodorant	>50	No	86.8	62 - >100
1	10-100-IVS	Hair Styling Mousse	>50	No	26.93	1.1 - >100
	10-037-IVS	Conditioner	2.0	Indeterminate	62.0	1.6 – 111
	10-103-IVS	Conditioner	>50	No	02.0	1.0 – 111
	10-028-IVS	Skin Lotion	>50	No	86.1	16 – 110
	10-031-IVS	SKIII LUUUII	>50	No	00.1	10 – 110
	10-105-IVS		>50	No		
	10-116-IVS	Light Ctailing Company	>50	No]	0.70.400
	10-096-IVS	Hair Styling Spray	17.3	No	28.54	0.78-100
•	10-098-IVS]	31.9	No]	

– Concentration of test material that causes positive responses in 50% of CAM.

* - Determined by criteria in Table 5 and the flow chart in Figure 5.

Table 4 IIVS – Comparison of BCOP Data

				KAO	Brands Historical [Data
	Test Article	Category	IIVS BCOP IVS	Irritant* (Y/N)	Mean IVS	Historical Confidence Interval
	10-034-IVS	Deodorant	0.5	No	2.01	-0.40 – 11.93
	10-100-IVS	Hair Styling Mousse	0.6	No	3.96	-0.56 – 12.75
	10-037-IVS	Conditioner	2.9	No	3.53	-1.49 – 43.96
	10-103-IVS	Conditioner	2.0	No	3.33	-1.49 - 43.90
	10-028-IVS	Skin Lotion	-0.7	No	1.3	-0.62 – 3.96
	10-031-IVS	SKIII LOUOII	0.9	No	1.3	-0.02 - 3.90
, I	10-105-IVS		0.3	No		
١.	10-116-IVS	Hair Styling Spray	0.5	No	10.60	-1.44 – 43.96
,	10-096-IVS	Hair Styling Spray	3.9	Yes (mild)	10.68	-1.44 - 43.90
	10-098-IVS		38	Yes (moderate)		
	IVS - In Vitro S	core				

IVS – In Vitro Score

* - Determined by criteria in Table 5 and the flow chart in Figure 5.

Flow chart for predicting potential Figure 5 irritancy.

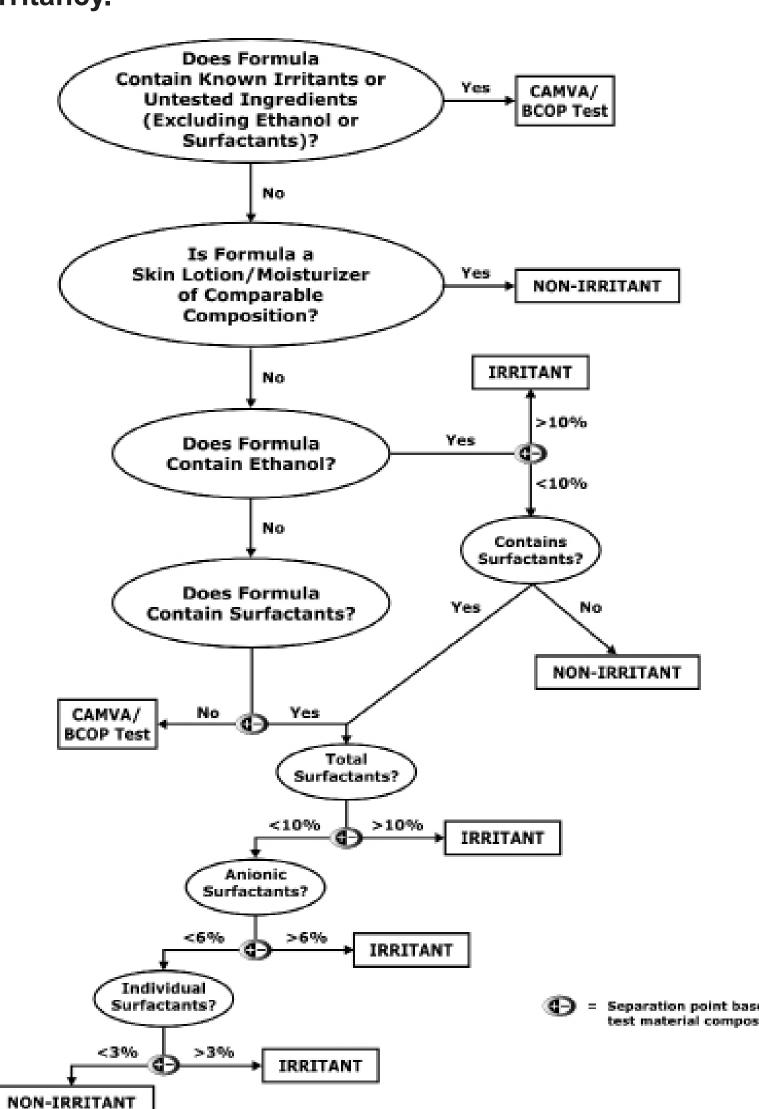


Table 5 Irritation Classification*

CAM	VA RC ₅₀		
> 3.0%	Non-Irritant		
≥ 1.0% and ≤ 3.0%	Indeterminate		
< 1.0%	Irritant		
DOOD I	\		
BCOP In	Vitro Score		
BCOP In 0 – 3.0	Vitro Score Not labeled		
0 - 3.0	Not labeled		

* - For certain materials containing high amounts of solvent, the results of the assay may not agree with the ranges historically obtained.

Conclusion

The results of the reference materials showed similar responses at the new testing facility. Subsequent testing of materials at the new testing facility showed expected responses and resulted in expected irritancy categories.

The use of the assay controls such as ethanol and SLS 0.01M is needed to monitor assay conditions and performance.

An audit of a testing facility and inter-laboratory results comparison of reference materials are important considerations to ensure high quality of data and proper irritation assessment.